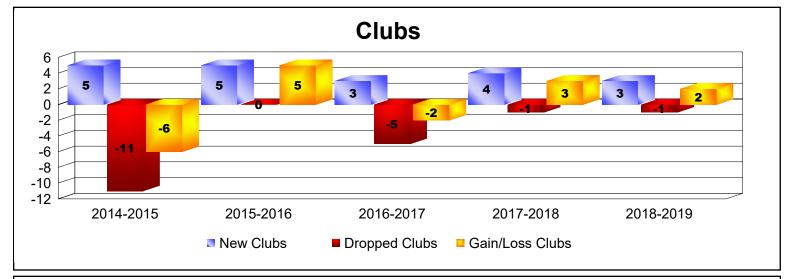
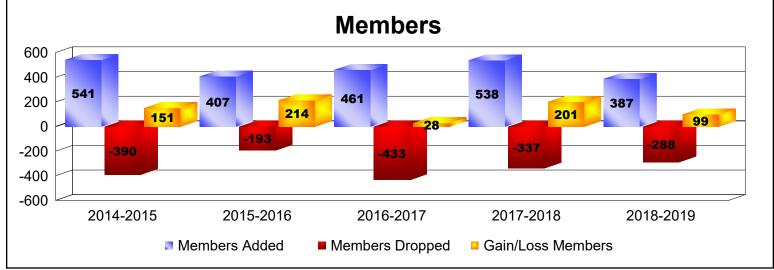
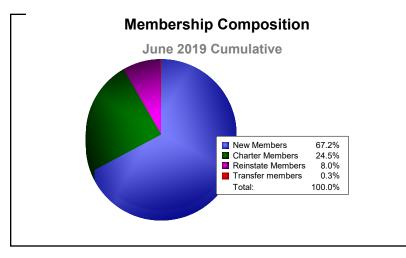
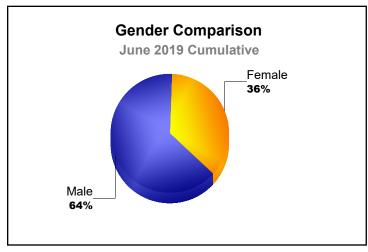
District 322C2 As of June 2019 Cumulative

Year	New Clubs	Dropped Clubs	Gain/ Loss Clubs	New Members	Charter Members	Reinstate Members	Transfer Members	Total Member Added	Total Members Dropped	Gain/ Loss Members
2014-2015	5	-11	-6	355	152	32	2	541	-390	151
2015-2016	5	0	5	251	127	26	3	407	-193	214
2016-2017	3	-5	-2	309	85	63	4	461	-433	28
2017-2018	4	-1	3	416	92	24	6	538	-337	201
2018-2019	3	-1	2	260	95	31	1	387	-288	99
Average	4	-4	0	318	110	35	3	467	-328	139









MBR0065 Page 1 of 1 10/23/2019 1:29:18PM